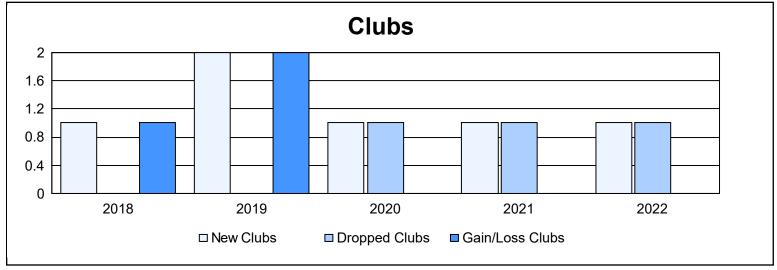
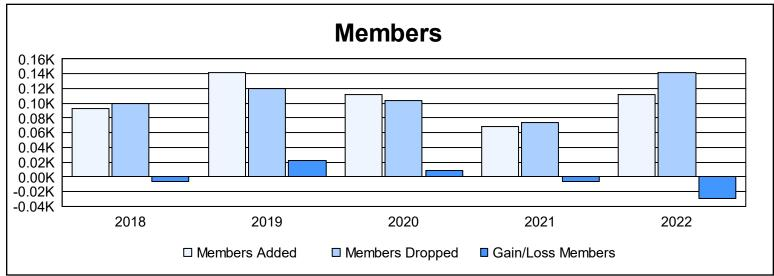
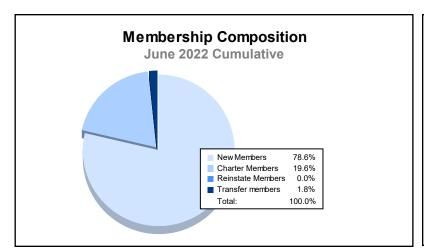
District 116 A

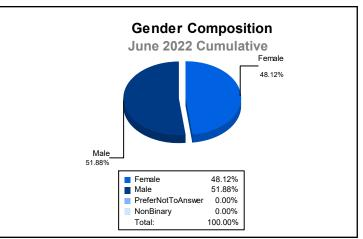
As of June 2022 Cumulative

Year	New Clubs	Dropped Clubs	Gain/ Loss Clubs	New Members	Charter Members	Reinstate Members	Transfer Members	Total Member Added	Total Members Dropped	Gain/ Loss Members
2017-2018	1	0	1	69	20	1	3	93	99	-6
2018-2019	2	0	2	73	60	7	2	142	120	22
2019-2020	1	1	0	88	20	0	4	112	103	9
2020-2021	1	1	0	42	22	1	3	68	74	-6
2021-2022	1	1	0	88	22	0	2	112	141	-29
Average	1	1	1	72	29	2	3	105	107	-2









MBR0065 Page 2 of 2 2/9/2023 3:02:55PM